

# **Putting Patients First**

#### Public Accounts and Estimates Committee (Budget 2010-11)

Hon Daniel Andrews MP Minister for Health 12 May 2010

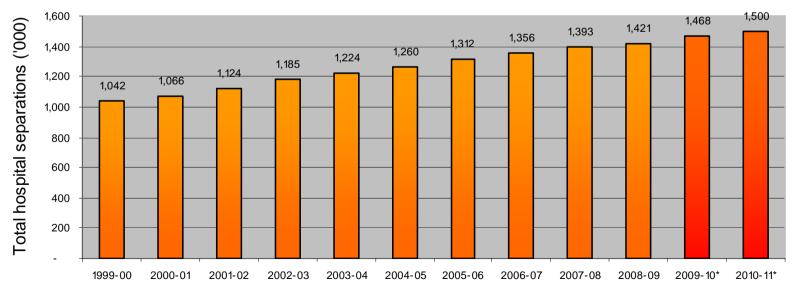
#### More patients treated faster

- Performance compared to National Averages:
  - 100% of clinical urgency category 1 patients were seen within recommended time – the **best in** Australia
  - Lower average length of stay (6.3 days compared to Aust av. of 6.5 days) in public hospitals
- Consistently high performance despite pressures
  - Victoria's above average annual and projected population growth
  - Changing demographics such as the ageing population
  - More complex care needs
  - New medical technologies



#### **Patients Admitted**

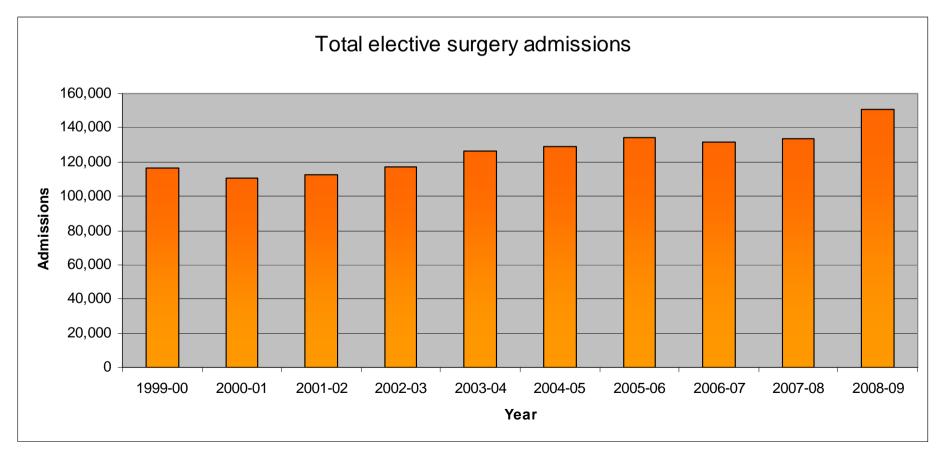
- Growth in 2010-11 since 1999-2000 is expected to be high:
  - 41% more admissions
  - 47% more emergency presentations
  - 26% more specialist outpatient treatments



#### Total patients admitted to Victorian public hospitals

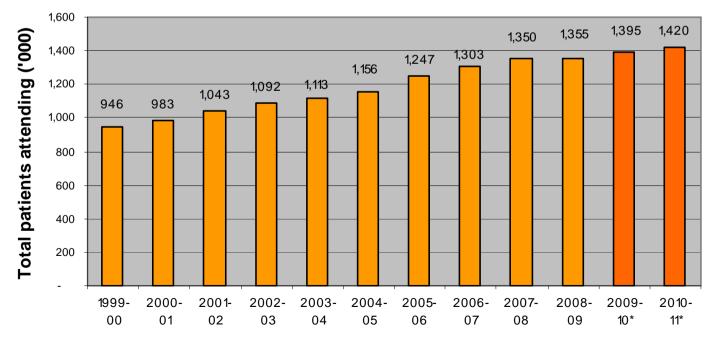
## **Elective Surgery**

- Shorter wait (median 33 days) for elective surgery (Aust. median 34 days).
- 30% growth in elective surgery admissions from 1999-2000 to 2008-09



### **Emergency Departments**

- Victorians wait less (23 mins) than the national median wait time (24 mins)
- More Victorians (71%) are seen within the clinically recommended time than Australian average (69%).



#### Total patients attending emergency departments

### **Complexity increased**

- Change in presentations:
  - 25,000 more presentations expected in 2009-10 compared to 2008-09.
- Treating more complex patients
- Increase in trauma cases 17% growth from 2005-06 to 08-09
- Increase in urgent cases
  - Increase of 274,000 urgent (category 1-3) presentations compared to 1999-2000
  - Share of ED presentations
  - note increase in Cat 1-3 from 32%
  - In 1999-2000 to 38% now:

Year	Cat 1-3	Cat 4-5
1999/00	32%	68%
2008-09	37%	63%
2009/10 YTD	38%	62%

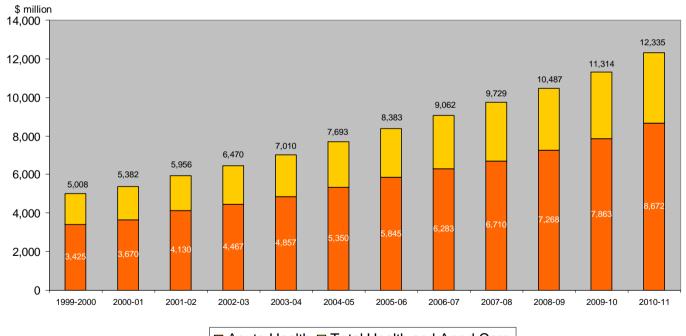
#### Services we expect to deliver in 2009-10

- 1.395 million emergency department presentations
- 1.468 million Admissions
- 1.308 million Specialist Outpatient appointments
- 453,800 Emergency patient transports
- 1.006 million screens for preventable illness
- 314,700 persons treated in dental health
- 982,000 service delivery hours in community health



#### Our response: Strategic investment in our future

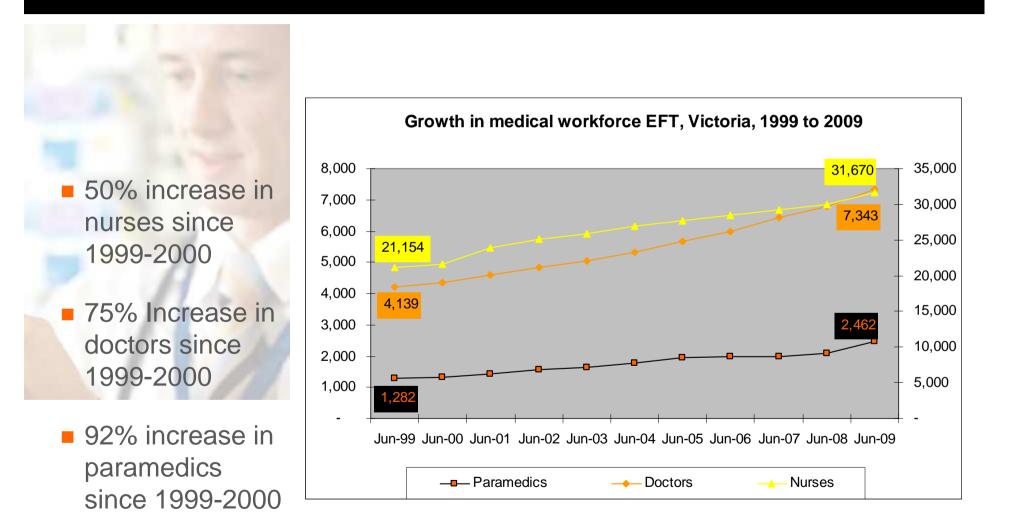
- 9% increase in health budget from last year
- 146% increase in health and aged care budget since 1999-2000
- 153% increase in acute health budget since 1999-2000



Health and Aged Care Budget Growth 1999-00 to 2010-11

■ Acute Health ■ Total Health and Aged Care

## Building our workforce



#### 2010-11 Budget: Getting the basics right now to prepare for the future

- 2010-11 Budget increases total output budget to \$12.335 billion – a 9% increase
- \$4 billion of health and hospital services, including capital improvements, through the 2010 State Budget and COAG agreement.



### Right care, right place, right time

- Record investment of \$760.1 million over five years to meet demands and cost pressures of a growing health system
  - \$564.8 million over five years to increase capacity and strengthen hospital performance
  - \$45 million to treat 9,000 elective surgery patients faster
  - \$150.3 million over three years to address cost pressures associated with delivering health services



### Capital investment

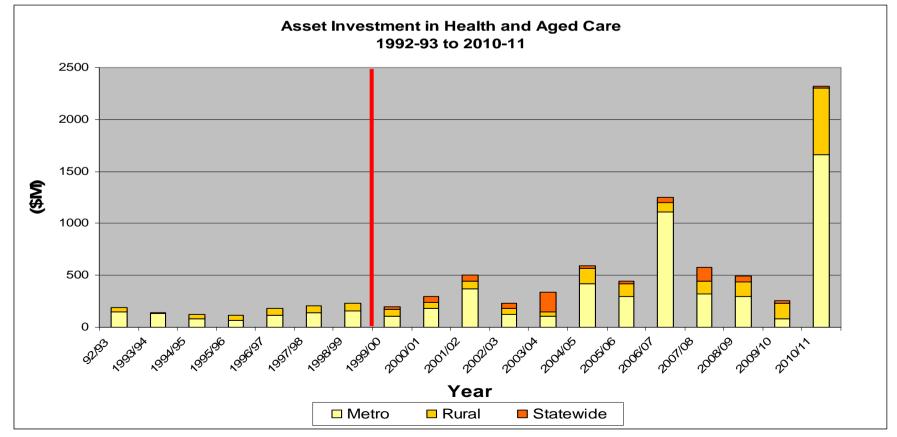
- Since 1999, \$7.5 billion invested in health and aged care, including:
  - New Bendigo Hospital \$473m
  - New Box Hill Hospital \$407.5m
  - Sunshine Hospital expansion \$90.5m
  - Barwon Health service capacity expansion - \$33.6m
  - Leongatha Hospital redevelopment -\$25m
  - Monash Children's acute and intensive care services expansion - \$11m

2010-11 State Budget commits \$2.3 billion to upgrade hospitals



## Capital building program

- This Government significantly increased capital expenditure
- The 2010-11 budget means a total \$7.5 billion investment in capital infrastructure since 1999-2000

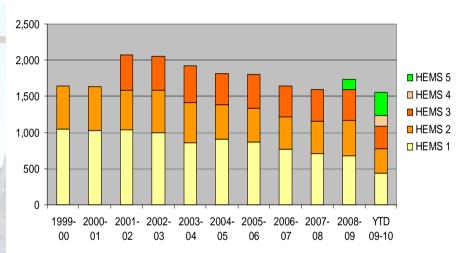


### **Supporting Regional Victorians**

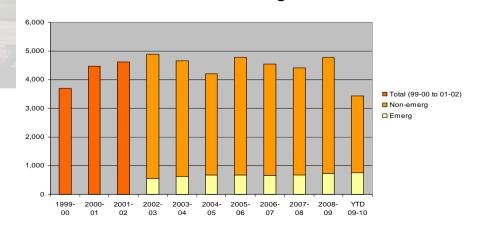
- Victoria successfully protected small rural health service block funding method in COAG agreement
- Rural Access Package \$19.3 million over four years
- 1,733 emergency rotary wing transfers and 4,770 fixed wing transfers in 2008-09
- Improved access to dental care \$19.9 million over four years to improve access to dental care for all Victorians
- Maintain ambulance branch in Kinglake and upgrade Whittlesea - \$5.2 million over four years

#### Building programs:

- New Bendigo Hospital \$473 million
- Ballarat Regional Integrated Cancer Centre \$13 million
- Barwon Health: Expanding health service capacity –
- Geelong and its Southern Health Corridor \$33.6 million
- Coleraine Hospital redevelopment \$25.8 million
- Leongatha Hospital Redevelopment Stage 2 \$25 million



State-wide Rotary Wing Caseload



#### State-wide Fixed Wing Caseload

#### Victoria's Cancer Action Plan

- Victorians continue to have access to world class cancer treatment facilities
- Over \$1.2 billion for Cancer treatment in the 2010-11. This includes:
  - Development of a new comprehensive cancer centre in Parkville in partnership with the Federal Government (\$1.1b)
  - Ballarat Regional Integrated Cancer Centre \$13 million State contribution to \$55 million - state of the art facility in Ballarat
  - Olivia Newton-John Cancer and Wellness Centre Stage 2a \$40 million
  - Statewide enhancements to Regional Cancer Services (from Cth Regional Cancer Centre Initiative)
  - Research and treatment \$28.9 million (from DIIRD)
  - New Bendigo Hospital to include a radiotherapy bunker and an additional 18 day oncology chairs for chemotherapy patients



#### Chronic and complex conditions

- \$19.9 million over four years for dental services for an additional 12,000 eligible clients annually
- \$20.1 million over four years for a range of programs that support chronic disease prevention and management.
  - \$6.1 million for diabetes self management and syringes
  - \$4.1 million for the Integrated Hepatitis C Service Delivery Model
  - \$3.5 million for Quitline
  - \$3.2 million for whooping cough immunisation program
  - \$3.2 million in 2010-11 for Go For Your Life program





# **Putting Patients First**

#### Public Accounts and Estimates Committee (Budget 2010-11)

Hon Daniel Andrews MP Minister for Health 12 May 2010